

Thank you for ordering a Phoenix Safe. To ensure a speedy efficient installation that complies with all Health & Safety regulations please complete the following details.

If you have any problems completing this form please call 0151 944 6440.

Delivery Questionnaire

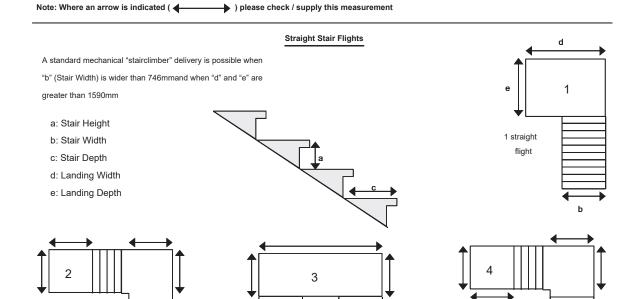
VERPOO			
Dealer Name:		Name:	
Dealer Address 1:		Delivery Address 1:	
Dealer Address 2:		Delivery Address 2:	
Dealer Postcode:		Delivery Postcode:	
Dealer Contact:		Delivery Contact:	
Dealer Telephone:		Delivery Telephone:	
Order No.			
Model No.			
Section 1 Please complete this section for all deliveries			
Are there any delivery restrictions i.e parking, height or vehicle size? YES NO			
If so please specify?			
Are there any steps from street to ground floor level? YES NO			
If so how many steps?			
Is there a threshold? Please provide details:			
What is the type of floor covering? WOOD CARPET TILE CONCRETE			
What is the type of floor? WOOD CONCRETE			
Is there a specified floor loading Kilo Newtons per sq m			
What are dimensions of doorways (mm) HEIGHT WIDTH			
Section 2			
Is delivery to a Ground floor location with no steps? YES NO			
If "yes" go to section 5 if "No" then complete either section 3 (Lift) or section 4 (Stairs)			
Section 3			
Is there clear access to the lift? YES NO		What is the maximum carrying capacity in Kgs of the lift?	
What is specification or	is specification of lift? (mm) HEIGHT WIDTH DEPTH		
Are there any steps in the approach to the lift? YES NO			
What is the type of floor covering is there on approach to lift? WOOD CARPET TILE CONCRETE			
What type of floor covering is in the lift? TILE CONCRETE			
Is there a specified floor loading Kilo Newtons per sq m			
Are there any restrictions during working hours using the lift? YES NO			
Section 4 Please complete with reference to diagrams on page 2			
Using the diagram please indicate type of staircase 1 2 3 4			
Please indicate dimensions of staircase (mm) HEIGHT WIDTH DEPTH LANDING			
Which floor is safe beir	ch floor is safe being delivered to? FLOOR How many flights of stairs are involved? FLIGHTS		are involved? FLIGHTS
How many steps in each	ow many steps in each flight? STEPS How many landings are involved? LANDINGS		volved? LANDINGS
Please give measurement of narrowest point if different from above MM			
What type of floor covering is on stairs? WOOD CARPET TILE CONCRETE			
Please give dimensions of any doorways (mm) HEIGHT WIDTH			
Please give dimensions of any landings (mm) WIDTH DEPTH			
Section 5			
Name		Date	
Signature			

1



Delivery Installation Form - Reference Diagrams

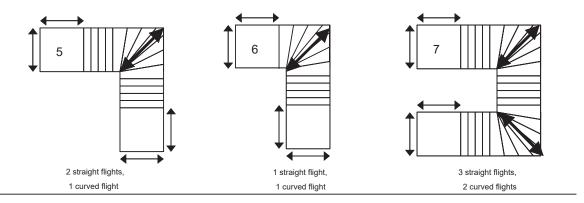
If Delivery is via Stairs:

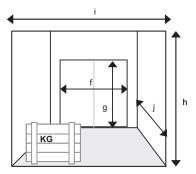


Corner / Curved Stair Flights

For L-shaped continuous stairs as shown in figs 5, 6, and 7 below, a mechanical "Stair Climber" is not suitable. Therefore a four man carry crew is the only possible method.

2 straight flights (180° turn)





2 straight flights (90° turn)

If Delivery is via a Lift:

- : Width of Door Opening
- g: Height of Door Opening
- h: Internal Height
- i: Internal Width
- j: Internal Depth
- KG: Maximum Loading Weight

3 straight flights